_ITHIONICS BATTERY® LITHIUM-ION IRON PHOSPHATE BATTERY SYSTEMS

MODEL NUMBER: GTX12V315A-E2107-CS200

Designed with Bluetooth® Wireless Monitoring, Internal Heater Kit, Aluminum Alloy Enclosure



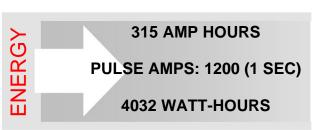
VERSION



Item		Description	
Model		GTX12V315A-E2107-CS200	
Nominal Voltage		12.8V	
Nominal Capacity		315Ah	
Nominal Watt Hours		4032Wh	
Internal Resistance		<3mΩ	
Charge			
Charging temperature range		32F/0C to 131F/55C	
Charge voltage		14.4V	
Recommended float charge voltage(for standby use)		13.4-13.6V	
Recommended max char	ge current*	150A	
Allowed max charge curr	rent*	250A	
Discharge			
Discharging temperature range		-4F/-20C to 131F/55C	
Operating Voltage Range		11.6-13.4V	
Recommended max discharge current*		200A	
Max discharge current*		250A	
Pulse discharge current (1 second)		1200A	
Discharge cut-off voltage		NeverDie® Power Reserve @ 12.0V	
Mechanical		Low-Voltage Cut-Off @11.6V	
Dimensions		L	
Dimensions		Length 20.3"	
		Width 6.4"	
		Height 10.0"	
Mounting Orientation		Upright position only (terminals up)	
Weight		Approx. 68lbs (30.8kg)	
Terminal Bolt Size		M8-1.25x14mm	
Storage			
Storage Temperature & Humidity Range	< 1 Month	-4~95°F (-20~35°C), 45~75%RH	
	< 3 Months	14~86°F (-10~30°C), 45~75%RH	
	Recommended storage	59~95°F (15~35°C), 45%RH~75%RH	
Long Term Storage	If the battery needs to be stored for > 3 months the voltage should be 13.2V (50%SOC), and stored at the recommended storage specifications shown above. Additionally, the battery needs at least one charge & discharge cycle every six months.		
Self-discharge rate	Residual capacity	≤3% per month; ≤15% per year	
	Reversible capacity	≤1.5%per month; ≤8% per year	

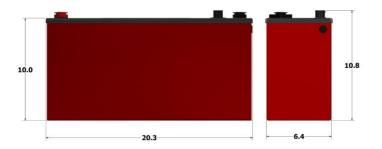


30% Smaller than 3 x 100Ah Group31 Batteries, with Extra 15Ah to Spare



INTERNAL NEVERDIE® BMS FEATURES

- NeverDie[®] Power Reserve (Spare Fuel) for Hotel Loads and Engine Cranking
- Over-Charge, Over-Discharge and Short-Circuit Protection (LVC, HVC, SCC)
- Low/High Temperature Charge/Discharge Protection
- Internal Heating Kit: Permits Charging as low as -20C/-4F •
- Pushbutton On/Off switch for Safety and Storage •
- Battery Gauge and Status Codes for Health Monitoring •
- Bluetooth wireless telemetry with Lithionics Battery iOS and Android app •
- CANbus telemetry in the RVIA RV-C format (AMPSEAL8)
- An alternator Field Control Circuit (FCC) (AMPSEAL8)
- Remote LED illuminated On/Off Power switch (AMPSEAL8)
- Up to 250A continuous charge/discharge current

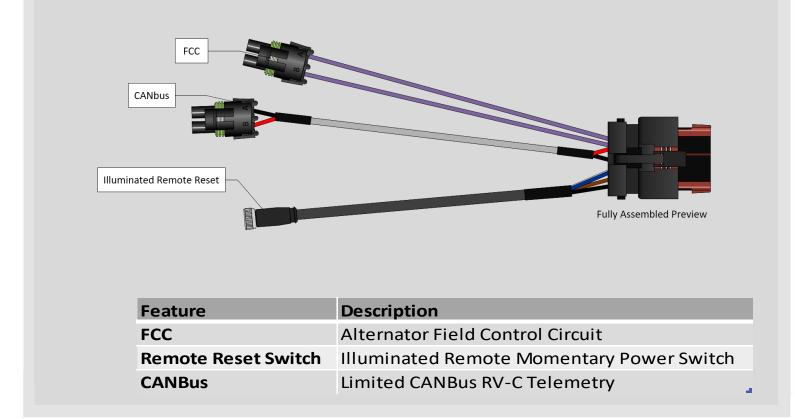


WWW.LITHIONICSBATTERY.COM




PART NUMBER: 75-H1FCR-CS2 Ampseal 8 Harness Kit

EXTERNAL ACCESSORIES



ABOUT AMPSEAL 8

The mating Ampseal 8 connector kit is designed for use with any battery equipped with the NeverDie® Compact Series 200 Internal Battery Management System (BMS). The 8 pin Ampseal connector is located on the top of the battery and is used to access the BMS's ported features. This allows implementation of the combination of BMS functions listed above. Mating cable extensions are optional and available separately per the part numbers listed below.



Optional Mating Extensions:			
Part Number	Model	Description	
75-149-180	FCC Extension	Dual Weatherpack Connector to Bare Wires, 15ft Length	
75-224-196	Illuminated Remote Reset	M8 Connector to Illuminated Remote Switch, 16ft Length	
Note: Contact factory regarding mating connections for CANBus feature.			

WWW.LITHIONICSBATTERY.COM